ululu Meraki

MS Cloud Managed Access Switches



Overview

The Cisco Meraki MS brings the benefits of the cloud to networks of all sizes: simplified management, reduced complexity, network wide visibility and control, with lower operational cost for campus and branch deployments. Cisco Meraki access switching is available in both Layer 2 and powerful Layer 3 models. Mission-critical features — like deep, Layer 7 application visibility, network topology, virtual stacking, QoS for business critical applications, 802.1X access control, and more — are present in all models.

The MS350 is the flagship Meraki layer 3 stackable access switch, with high-speed connectivity including multigigabit, high availability, PoE+ and UPoE, optional redundant power supplies and fans. MS350 switches physically stack up to 8 units, with 160Gbps of stack bandwidth.

The MS220 family provides layer 2 access switching and is ideal for deploying to branch locations. This family also supports an optional, rack-mountable remote PSU¹

1 Except MS220-8/P models.

A FRESH APPROACH

Meraki switches are built from the ground up to be easy to manage without compromising any of the power and flexibility traditionally found in enterpriseclass switches.

Cisco Meraki switches are managed through an elegant, intuitive cloud interface, rather than a cryptic command line. To bring up a Meraki switch, just plug it in; there's no need for complicated configuration files, or even direct physical access to the switch.

Meraki's centralized management gives administrators deep visibility into the network and how it's used. See which switches are near capacity across hundreds of sites. Find all configuration changes made by a certain person with instant search.


INDUSTRY-LEADING CLOUD MANAGEMENT

Cloud management has a number of benefits that make it easier to build networks large and small:

- Single pane of glass management of distributed switch deployments, wireless APs, and firewalls across multiple sites through the browser.
- Virtual stacking: manage up to thousands of ports from a single pane of glass.
- Layer 7 visibility with operating system, client, and hostname fingerprinting.
- Powerful Live Tools such as packet capture and cable test to isolate network issues.
- Alerts upon power loss, downtime, or configuration changes.
- Role-based administration and automatic, scheduled firmware upgrades over the web.
- Regular feature updates and enhancements delivered on demand from the Meraki cloud.
- True zero-touch provisioning

INSIDE THE MERAKI MS

MS350-48FP shown, features vary by model



ENTERPRISE-CLASS HARDWARE

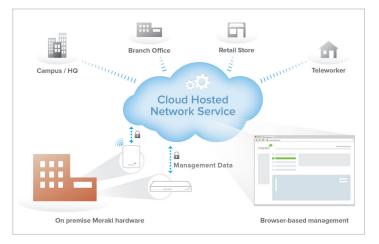
Meraki switches feature high-end hardware and an exceptional feature set, including:

- Four built-in small form-factor pluggable SFP+ ports (two SFP ports for MS220-8/P)
- GbE, 10 GbE and 40 GbE uplink ports for high-speed connectivity to aggregation layer switches or other upstream devices
- Multigigabit ports providing up to 10Gbps on a single ethernet cable, supporting the latest WiFi performance capabilities
- Wire-speed switch fabric (up to 432 Gbps) and QoS queues per port for converged voice, video, and data deployments
- High performance 160Gbps stacking bandwidth (MS350)
- Low power consumption, quiet acoustic designs, and shallow rack depth options, enabling flexible deployment in wiring closets as well as offices and classrooms
- Fanless design on select models
- Up to 740 watt PoE budget with PoE+ support for powering APs, phones, cameras, and other PoE enabled devices (124W for MS220-8/P)
- Power over Ethernet and Universal PoE (UPoE), up to 60W
- Lifetime hardware warranty and advanced replacement at no additional cost
- Field-replaceable, hot-swappable power supplies and fans. RPS option for mission-critical applications

FULL ENTERPRISE FEATURE SET

Meraki switches include all of the traditional Ethernet features found on the highest end products, including:

- Quality-of-Service (QoS) to prioritize mission critical traffic such as voice and video
- IEEE 802.1X support for port based network access control
- MAC-based RADIUS auth and MAC whitelisting
- Voice VLAN support for simplified VoIP deployments
- Port Mirroring to monitor network traffic
- DHCP snooping to prevent users from adding unauthorized DHCP servers on the network
- IGMP Snooping to optimize network performance with multicast traffic
- Link Aggregation Control Protocol (LACP) for high-capacity trunking, stacking, and increased availability
- Rapid spanning tree, BPDU guard, root guard, and other safeguards to help prevent misconfigurations and reduce convergence time
- Per port VLAN configuration
- Multiple administrative roles with sophisticated security policy management
- Layer 3 on MS320 and MS350 families extends routing down to the network edge



Meraki Cloud Management Architecture

Firmware upgrades	
Try beta firmware	No + What is this?
Upgrade window	Wednesday (+) 12am (+) What is this?
Switches upgrade	The switches in this network are configured to run the latest available f Last upgraded on Wednesday, July 31, 2013 at 22:21 PDT.

Scheduled Firmware Updates

Simplified Management and Operations

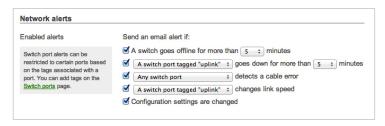
Meraki's cloud managed architecture makes it simpler than ever to quickly provision and reconfigure switch ports with security, QoS, and other parameters. The Meraki dashboard provides unified policies, event logs, and monitoring, which make it easy to manage and grow large network deployments.

By providing a complete, powerful set of management functions over the web, Meraki's cloud-based management eliminates the need for proprietary command line configuration interfaces which require expensive and time consuming certifications. Meraki MS switches can be fully deployed and provisioned in minutes, without requiring any local configuration or staging. Additional or replacement switches can be sent to remote offices and installed by non-technical staff, saving thousands of dollars in time and travel expenses.

The Meraki MS family also includes several remote diagnostic features, from network connectivity and cable integrity tests to latency measurement tools. For deep client troubleshooting, administrators can even perform per-port remote pcap packet captures without any additional probes or hardware on site.

4 A10 Amit/5 access 108, voice 104 VOIP 5 Auto negotiate (100 Mbps) 4 A9 Amit/2 access 108, voice 104 VOIP 2 Auto negotiate (100 Mbps) 4 A9 Amit/3 access 108, voice 104 VOIP 3 Auto negotiate (100 Mbps) 4 A9 Amit/4 access 108, voice 104 VOIP 4 Auto negotiate (100 Mbps) 4 A9 Amit/5 access 108, voice 104 VOIP 5 Auto negotiate (100 Mbps) 5 FD 4,1.10/1 access 108, voice 104 VOIP 5 Auto negotiate (100 Mbps) 6 FD 4,1.10/2 access 108, voice 104 VOIP 2 Auto negotiate (100 Mbps) 6 FD 4,1.10/3 access 108, voice 104 VOIP 2 Auto negotiate (100 Mbps) 6 FD 4,1.10/3 access 108, voice 104 VOIP 2 Auto negotiate (100 Mbps) 6 FD 4,1.10/3 access 108, voice 104 VOIP 4 Auto negotiate (100 Mbps) 6 FD 4,1.3/2	Edit	Aggregate Split	t Tag 👻 VOIP	1-5 link:"100 Mbps"		 help 	31 switch ports
An10 Amit/5 access 108, voice 104 VOIP 5 Auto negotiate (100 Mbps 4 A9 Amit/2 access 108, voice 104 VOIP 2 Auto negotiate (100 Mbps 4 A9 Amit/3 access 108, voice 104 VOIP 3 Auto negotiate (100 Mbps 4 A9 Amit/4 access 108, voice 104 VOIP 4 Auto negotiate (100 Mbps 4 A9 Amit/5 access 108, voice 104 VOIP 4 Auto negotiate (100 Mbps FD 4.1.10/1 access 108, voice 104 VOIP 5 Auto negotiate (100 Mbps FD 4.1.10/2 access 108, voice 104 VOIP 2 Auto negotiate (100 Mbps FD 4.1.10/3 access 108, voice 104 VOIP 2 Auto negotiate (100 Mbps FD 4.1.10/4 access 108, voice 104 VOIP 3 Auto negotiate (100 Mbps FD 4.1.3/2 access 108, voice 104 VOIP 4 Auto negotiate (100 Mbps FD 4.1.3/3 access 108, voice 104 VOIP 4 Auto negotiate (100 Mbps		Switch / Port +	Type 🕲	VLAN (3)	Tags	Port#	Link 🕲
4.A9_Amit/2 access 108, voice 104 VOIP 2 Auto negotiate (100 Mbp; 4.A9_Amit/3 access 108, voice 104 VOIP 3 Auto negotiate (100 Mbp; 4.A9_Amit/4 access 108, voice 104 VOIP 4 Auto negotiate (100 Mbp; 4.A9_Amit/5 access 108, voice 104 VOIP 4 Auto negotiate (100 Mbp; FD.4.1.0/1 access 108, voice 104 VOIP 1 Auto negotiate (100 Mbp; FD.4.1.0/1 access 108, voice 104 VOIP 2 Auto negotiate (100 Mbp; FD.4.1.0/1 access 108, voice 104 VOIP 2 Auto negotiate (100 Mbp; FD.4.1.0/1 access 108, voice 104 VOIP 3 Auto negotiate (100 Mbp; FD.4.1.0/1 access 108, voice 104 VOIP 3 Auto negotiate (100 Mbp; FD.4.1.3/1 access 108, voice 104 VOIP 4 Auto negotiate (100 Mbp; FD.4.1.3/3 access 108, voice 104 VOIP 2 Auto negotiate (100 Mbp;		4 A10 Amit / 4	access	108, voice 104	VOIP	4	Auto negotiate (100 Mbps)
Internation Internation <thinternation< th=""> <thinternation< th=""></thinternation<></thinternation<>		4 A10 Amit / 5	access	108, voice 104	VOIP	5	Auto negotiate (100 Mbps)
4 A9 Amit/4 access 108, voice 104 VOIP 4 Auto negotiate (100 Mpp 4 A9 Amit/5 access 108, voice 104 VOIP 5 Auto negotiate (100 Mpp FD 4.1.10/1 access 108, voice 104 VOIP 1 Auto negotiate (100 Mpp FD 4.1.10/1 access 108, voice 104 VOIP 2 Auto negotiate (100 Mpp FD 4.1.10/2 access 108, voice 104 VOIP 3 Auto negotiate (100 Mpp FD 4.1.10/3 access 108, voice 104 VOIP 3 Auto negotiate (100 Mpp FD 4.1.10/4 access 108, voice 104 VOIP 4 Auto negotiate (100 Mpp FD 4.1.3/2 access 108, voice 104 VOIP 2 Auto negotiate (100 Mpp FD 4.1.3/3 access 108, voice 104 VOIP 2 Auto negotiate (100 Mpp		4 A9 Amit / 2	access	108, voice 104	VOIP	2	Auto negotiate (100 Mbps)
4 A9 Amit/5 access 108, voice 104 VOIP 5 Auto negotiate (100 Mpp F D 4,110/1 access 108, voice 104 VOIP 1 Auto negotiate (100 Mpp F D 4,110/1 access 108, voice 104 VOIP 1 Auto negotiate (100 Mpp F D 4,110/2 access 108, voice 104 VOIP 2 Auto negotiate (100 Mpp F D 4,110/3 access 108, voice 104 VOIP 3 Auto negotiate (100 Mpp F D 4,110/4 access 108, voice 104 VOIP 4 Auto negotiate (100 Mpp F D 4,1.3/2 access 108, voice 104 VOIP 2 Auto negotiate (100 Mpp F D 4,1.3/3 access 108, voice 104 VOIP 2 Auto negotiate (100 Mpp		4 A9 Amit / 3	access	108, voice 104	VOIP	3	Auto negotiate (100 Mbps)
ED 4.1.10/1 access 108, voice 104 VOIP 1 Auto negotiate (100 Mpp) ED 4.1.10/12 access 108, voice 104 VOIP 2 Auto negotiate (100 Mpp) ED 4.1.10/12 access 108, voice 104 VOIP 2 Auto negotiate (100 Mpp) ED 4.1.10/13 access 108, voice 104 VOIP 3 Auto negotiate (100 Mpp) ED 4.1.10/14 access 108, voice 104 VOIP 4 Auto negotiate (100 Mpp) ED 4.1.3/2 access 108, voice 104 VOIP 2 Auto negotiate (100 Mpp) ED 4.1.3/3 access 108, voice 104 VOIP 3 Auto negotiate (100 Mpp)		4 A9 Amit / 4	access	108, voice 104	VOIP	4	Auto negotiate (100 Mbps)
ED 4.1.10/2 access 108, voice 104 VOIP 2 Auto negotiate (100 Mbp) ED 4.1.10/3 access 108, voice 104 VOIP 3 Auto negotiate (100 Mbp) ED 4.1.10/3 access 108, voice 104 VOIP 3 Auto negotiate (100 Mbp) ED 4.1.10/4 access 108, voice 104 VOIP 4 Auto negotiate (100 Mbp) ED 4.1.3/2 access 108, voice 104 VOIP 2 Auto negotiate (100 Mbp) ED 4.1.3/3 access 108, voice 104 VOIP 3 Auto negotiate (100 Mbp)		4 A9 Amit / 5	access	108, voice 104	VOIP	5	Auto negotiate (100 Mbps)
ED 4.1.10/3 access 108, voice 104 VOP 3 Auto negotiate (100 Mbp) ED 4.1.10/4 access 108, voice 104 VOP 4 Auto negotiate (100 Mbp) ED 4.1.3/2 access 108, voice 104 VOP 4 Auto negotiate (100 Mbp) ED 4.1.3/2 access 108, voice 104 VOP 2 Auto negotiate (100 Mbp) ED 4.1.3/3 access 108, voice 104 VOP 3 Auto negotiate (100 Mbp)		FD 4.1.10 / 1	access	108, voice 104	VOIP	1	Auto negotiate (100 Mbps)
ED 4.1.10/4 access 108, voice 104 VOP 4 Auto negotiate (100 Mbps ED 4.1.3/2 access 108, voice 104 VOIP 2 Auto negotiate (100 Mbps ED 4.1.3/2 access 108, voice 104 VOIP 2 Auto negotiate (100 Mbps ED 4.1.3/3 access 108, voice 104 VOIP 3 Auto negotiate (100 Mbps		FD 4.1.10 / 2	access	108, voice 104	VOIP	2	Auto negotiate (100 Mbps)
FD 4.1.3/2 access 108, voice 104 VOIP 2 Auto negotiate (100 Mbps FD 4.1.3/3 access 108, voice 104 VOIP 3 Auto negotiate (100 Mbps		FD 4.1.10 / 3	access	108, voice 104	VOIP	3	Auto negotiate (100 Mbps)
ED 4.1.3/3 access 108, voice 104 VOIP 3 Auto negotiate (100 Mbps)		FD 4.1.10 / 4	access	108, voice 104	VOIP	4	Auto negotiate (100 Mbps)
		FD 4.1.3 / 2	access	108, voice 104	VOIP	2	Auto negotiate (100 Mbps)
FD 4.1.3 / 4 access 108, voice 104 VOIP 4 Auto negotiate (100 Mbps		FD 4.1.3 / 3	access	108, voice 104	VOIP	3	Auto negotiate (100 Mbps)
		FD 4.1.3 / 4	access	108, voice 104	VOIP	4	Auto negotiate (100 Mbps)
		FD 4.1.4 / 2	access	108, voice 104	VOIP	2	Auto negotiate (100 Mbps)

Combined Views of Thousands of Ports



Automatic E-mail Alerts

LAYER 7 VISIBILITY

Meraki is the only switch to include integrated Layer 7 fingerprinting. Identify hundreds of applications from business apps to BitTorrent and YouTube. User fingerprinting with Google-like search allows administrators to easily identify and control individual users, PCs, iMacs, iPads, Androids, and other devices. This unprecedented visibility allows optimizing of network resources and maintaining optimal network performance.

		Γ	© Email— Gm 8.5 MB (↓ 6.6 M		Application	ns
						« Hide
pi #	plications details	Group	Usage	% Usage	Group usage ▼	<u>« Hide</u> Group % usage
		Group Online backup	Usage 272.27 GB	% Usage • 5.7%	Group	Group %
#	Description	Online			Group usage ▼	Group % usage • 6.2%
#	Description Dropbox	Online backup	272.27 GB	• 5.7%	Group usage ▼ 291.65 GB	Group % usage • 6.2% 2.6%
# 1 2	Description Dropbox Gmail	Online backup Email	272.27 GB 69.94 GB	• 5.7% 1.5%	Group usage ▼ 291.65 GB 125.05 GB	Group % usage • 6.2% 2.6% 0.7%
# 1 2 3	Description Dropbox Gmail YouTube	Online backup Email Video	272.27 GB 69.94 GB 27.19 GB	• 5.7% 1.5% 0.6%	Group usage ▼ 291.65 GB 125.05 GB 32.09 GB	Group % usage • 6.2% 2.6% 0.7% 0.7%
# 1 2 3 4	Description Dropbox Gmail YouTube Netflix	Online backup Email Video	272.27 GB 69.94 GB 27.19 GB 4.21 GB	• 5.7% 1.5% 0.6% 0.1%	Group usage ▼ 291.65 GB 125.05 GB 32.09 GB 32.09 GB	Group % usage

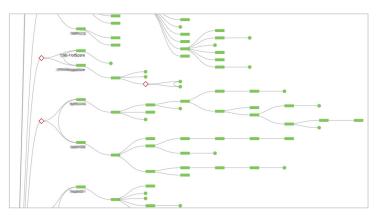
Varning: this test will disrupt traffic to 100 or 10 Mbit devices.							
Ports (eg. 1 or 1,2,3 or 1 - 3): 5-8							
D	Link encod	Leveth	Chatria	Deind	Dein 0	Dein 0	Dein 4
Port *	Link speed	Length	Status	Pair 1	Pair 2	Pair 3	Pair 4
		22	-	open	open	open	open
5	down	33 m	-	open	open	open	opon
-	down 100fdx	36 m	ок	ok	ok	abnorm	abnorm
5 6 7		00111					





NETWORK TOPOLOGY

Cisco Meraki switches include integrated network topology, which automatically maps the whole network, shows direct and redundant links across wired and wireless infrastructure, and is essential for troubleshooting network issues that would otherwise require manual mapping, overlay monitoring software, or keeping track of MAC address tables.



Detail of a typical network topology view

CONVERGED VOICE, VIDEO AND DATA ENVIRONMENTS

The Meraki switch family is designed to unify data, voice, and video onto a single IP backbone. All Meraki switches support rich qualityof-service (QoS) functionality for prioritizing data, voice, and video traffic. The switches support eight class-of-service (CoS) queues on every port, enabling them to maintain end-to-end traffic prioritization.

PoE models provide power VoIP telephones, IP security cameras, wireless access points (APs), and other IP devices. The Meraki MS switches also support standards-based 25.5 watt (30 watt max per port) IEEE 802.3at for powering networked devices like multiple radio IEEE 802.11n APs, video phones and VDI terminals that may require more power than available with IEEE 802.3af. In addition, using CDP and LLDP, PoE power is intelligently budgeted to maximize the number of PoE clients supported. For the most powerhungry applications, support for Cisco UPoE is also available.

Detailed Views of Individual Devices

To ease deployment, Meraki switches support the industry-standard Link Layer Discovery Protocol (LLDP) and Cisco Discovery Protocol (CDP), enabling switches to automatically discover Ethernet-enabled devices, determine their power requirements and join the correct virtual LAN (VLAN).

MERAKI'S UNIFIED SOFTWARE ARCHITECTURE

Meraki switches run the same Meraki operating system used by Meraki's firewalls and wireless LAN products. The use of a common operating system allows Meraki to deliver a consistent experience across all product lines.

LAYER 3

Cisco Meraki MS320/350 series switches augment security and performance with built-in layer 3 features. Large network deployments can use warm spare redundancy, or OSPF to manage routing between VLANs through Meraki's intuitive, web-based dashboard.

Add a static route	Add an inter	face			
earch interfaces/routes	· •				
Switch	Name	Туре	Subnet	Details	
MDF Fiber Aggregation	Infrastructure	Interface	10.92.128.0/23	Interface: VLAN: DHCP server:	10.92.129.229 128 Disabled
BD CORE 1	Core to MX	Interface	192.168.0.0/30	Interface: VLAN: DHCP server:	192.168.0.2 192 Disabled
BD CORE 1	VLAN 106	Interface	10.92.106.0/24	Interface: VLAN: DHCP server:	10.92.106.254 106 Enabled
MDF Fiber Aggregation	Default route	Route	0.0.0.0/0	Next hop IP:	10.92.129.254
BD CORE 1	Default route	Route	0.0.0.0/0	Next hop IP:	192.168.0.1
arm spares					
Primary Spare					

Specifying Layer 3 Subnets and Routes

Designed for Reliability & Environmental Efficiency

The Meraki switch family was designed for reliable, long-lived operation in wiring closet environments, which may be prone to high temperatures and limited ventilation. By minimizing total component count and only using proven switching silicon, Meraki is able to deliver mean time between failure (MTBF) ratings of over 750,000 hours on products such as the Meraki MS220-8.

Each Meraki switch also operates with a split-plane architecture, where silicon-based switching and data forwarding are separated from software-based control and management. By decoupling the underlying switching logic from control, each unit is able to deliver wire-speed switching even when advanced software features such as Layer 7 host and OS fingerprinting are enabled.

Finally, the highly integrated designs of Meraki switches result in power and cooling savings in large deployment environments of 30-60% when compared with similar managed Gigabit switches.

DISTRIBUTED BRANCES & REMOTE SITES

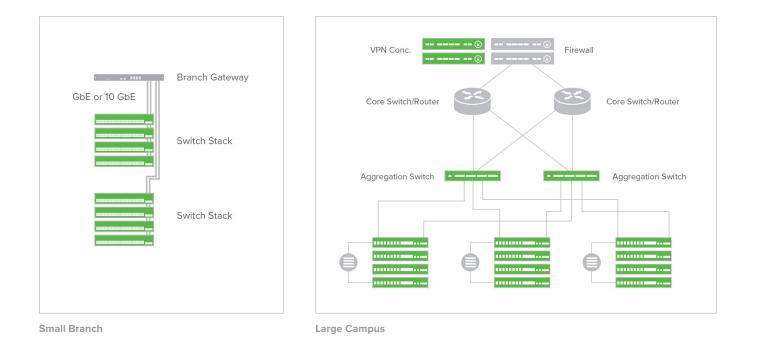
Meraki's cloud-based system makes it easy to manage a single switch, or thousands of distributed switches, from a single interface.

- Troubleshoot problems remotely, e.g., find which port has a bad cable attached.
- Add or replace switches without having to send a technician onsite. Switches automatically download their current configuration as soon as they are connected to the network.
- Receive email alerts or SMS messages whenever there's a problem at a remote site.

CAMPUS EDGE

MS switches are ideal for small and large scale campus deployments, where reliability, scalability, and managability are top priorities.

- Virtual Stacking lets administators manage up to thousands of ports in a single interface without having to physically connect stack members.
- 10GbE cable SFP+ ports with link aggregation provide high speed connectivity to aggregation switches such as the MS425.
- Get alerts when any switch fails or goes offline, before users complain.



Accessories

The Meraki MS family supports pluggable optics for high-speed connectivity. Meraki offers several standards-based Gigabit and 10 Gigabit pluggable modules. The stackable MS350 switches support QSFP stacking cables in various lengths.

Supported Meraki accessory modules for MS Switches (no lock-out of third-party optics):

Model	Description	Standard	Range	Compatibility
MA-SFP-1GB-TX	Meraki 1GbE Module for Category 5 Copper Wire, RJ-45	1000BASE-T	100m	MS220/320//350/420 Family
MA-SFP-1GB-SX	Meraki 1 GbE SFP SX Multi-Mode Fiber Module	1000BASE-SX	550m	MS220/320/350/420 Family
MA-SFP-1GB-LX10	Meraki 1 GbE SFP LX10 Single-Mode Fiber Module	1000BASE-LX10	10km	MS220/320/350/420 Family
MA-SFP-10GB-SR	Meraki 10 GbE SFP+ SR Multi-Mode Fiber Module	10GBASE-SR	400m	MS320/350/420 Family
MA-SFP-10GB-LRM	Meraki 10GbE SFP+ LRM Multi-Mode Fiber Module	10GBASE-LRM	220m	MS320/350/420 Family
MA-SFP-10GB-LR	Meraki 10 GbE SFP+ LR Single-Mode Fiber Module	10GBASE-LR	10km	MS320/350/420 Family
MA-CBL-TA-1M	Meraki 10 GbE Twinax Cable with SFP+ Connectors	10GSFP+Cu	1m	MS220/320/350/420 Family
MA-CBL-TA-3M	Meraki 10 GbE Twinax Cable with SFP+ Connectors	10GSFP+Cu	Зm	MS220/320/350/420 Family
MA-CBL-40G-50CM	Meraki 40GbE Stacking Cable, 0.5 Meter*	40GBASE-QSFP	0.5m	MS350 Family
MA-CBL-40G-1M	Meraki 40GbE Stacking Cable, 1 Meter	40GBASE-QSFP	1m	MS350 Family
MA-CBL-40G-3M	Meraki 40GbE Stacking Cable, 3 Meter	40GBASE-QSFP	3m	MS350 Family

* One 0.5 meter stacking cable included with every MS350 switch

Power Options

Rear view of MS350-48FP shown, highlighting redundant power supplies.



MS220 FAMILY

Model	Description	Available PoE/ PoE+ Power	Default Power Supply	Optional Redundant Power Supply
MS220-8-HW	Cloud-Managed L2 8 Port Gigabit Switch	-	Internal	-
MS220-8P-HW	Cloud-Managed L2 8 Port Gigabit 124W PoE Switch	124W	Internal	_
MS220-24-HW	Cloud-Managed L2 24 Port Gigabit Switch	_	Internal	External Redundant Power Option*
MS220-24P-HW	Cloud-Managed L2 24 Port Gigabit 370W PoE Switch	370 W	Internal	External Redundant Power Option*
MS220-48-HW	Cloud-Managed L2 48 Port Gigabit Switch	_	Internal	External Redundant Power Option*
MS220-48LP-HW	Cloud-Managed L2 48 Port Gigabit 370W PoE Switch	370 W	Internal	External Redundant Power Option*
MS220-48FP-HW	Cloud-Managed L2 48 Port Gigabit 740W PoE Switch	740 W	Internal	External Redundant Power Option*

* Cisco RPS Module (PWR-RPS2300)

MS320 / MS350 FAMILY

Model	Description	Available PoE/ PoE+ Power	Default Power Supply	Optional Redundant Power Supply
MS320-24-HW MS350-24-HW	Cloud-Managed L3 24 Port Gigabit Switch	-	MA-PWR-250WAC	MA-PWR-250WAC
MS320-24P-HW MS350-24P-HW	Cloud-Managed L3 24 Port Gigabit 370W PoE Switch	370W	MA-PWR-640WAC	MA-PWR-640WAC
MS320-48-HW MS350-48-HW	Cloud-Managed L3 48 Port Gigabit Switch	-	MA-PWR-250WAC	MA-PWR-250WAC
MS320-48LP-HW MS350-48LP-HW	Cloud-Managed L3 48 Port Gigabit 370W PoE Switch	370 W	MA-PWR-640WAC	MA-PWR-640WAC
MS320-48FP-HW MS350-48FP-HW	Cloud-Managed L3 24/48 Port Gigabit 740W PoE Switch	740 W	MA-PWR-1025WAC	MA-PWR-1025WAC
MS350-24X-HW	Cloud-Managed L3 24 Port Multigigabit 740W UPoE Switch	740 W	MA-PWR-1025WAC	MA-PWR-1025WAC

MS350 FAMILY ONLY

MA-FAN-16K

Field replaceable 16K Front-to-back fan

Specifications

Management

Managed via the Web with the Meraki cloud management platform

Integrated with Meraki wireless, security appliance, and device management

Zero-touch remote provisioning (no staging needed)

Detailed historical per-port and per-client usage statistics

DHCP, client, and hostname fingerprinting

SNMPD allows integration with third party network management solutions

Automatic firmware upgrades

Remote Diagnostics

Email and SMS (text) alerts ¹

Cable testing

Live remote packet capture

Aggregated event and configuration change logs with instant search

Scalable Stacking

Virtual stacking supports thousands of switch ports in a single logical stack for unified management, monitoring, and configuration

Physical stacking of up to 8 switches with 160Gbps stack bandwidth (MS350)

Ethernet Switching Capabilities

802.1p Quality of Service prioritization

802.1Q VLAN tagging for up to 4,095 VLANs

802.1D Spanning Tree Protocol (STP) and 802.1w Rapid Spanning Tree

Broadcast storm control

802.1ab Link Layer Discovery Protocol (LLDP) and Cisco Discovery Protocol (CDP)

802.3ad Link aggregation with up to 8 ports per aggregate

Port mirroring

IGMP snooping for multicast filtering

MAC forwarding entries: MS220-8/24: 8,000, MS220-48: 16,000, MS320 family: 32,000, MS350 family: 96,000 - 176,000 (applies to PoE and non-PoE models).

Security

Integrated two-factor authentication

Role-based administration

Corporate wide password policy enforcement

IEEE 802.1X port-based security

MAC-based RADIUS authentication

Sticky MAC

MAC whitelisting BPDU guard Root guard IPv4 ACLs

Performance

Non-blocking fabric

2.5 microsecond latency

Jumbo frame support (9600 byte Ethernet frame)

Layer 3 (MS320/350 series)

Static routing

DHCP Helper

OSPFv2²

Warm Spare for L3 gateway redundancy ²

DHCP server

Automatic DHCP failover in warm spare mode

Power

Power input: 100 - 240 VAC, 47-63 Hz

Power consumption: 5-1655W

Mounting

Rack-mountable with included rack mount hardware (except MS220-8/P)

Desktop-mountable with included feet

Wall-mountable on MS220-8/P

Kensington lock on MS220-8/P

Environment

Operating temperature: 32 °F to 104 °F (0 °C to 40 °C), 45 °C for MS350

Humidity: 5 to 95% non-condensing

Low acoustic noise for office environments; fanless for MS220-8/P and MS220-24

Regulatory	
CSA (US)	
IC (Canada)	
CE (Europe)	
C-Tick (Australia/New Zealand)	
RoHS	

Warranty

Full lifetime hardware warranty with next-day advanced replacement included

MS220 FAMILY		MS320 FAMIL	Y	MS350 FAMILY	
Model	MTBF	Model	MTBF	Model	MTBF
MS220-8	756,000	MS320-24	490,820	MS350-24	808,000
MS220-8P	421,000	MS320-24P	474,570	MS350-24P	568,000
MS220-24	541,400	MS320-48	291,960	MS350-48	588,000
MS220-24P	329,440	MS320-48LP	282,970	MS350-48LP	536,000
MS220-48	329,440	MS320-48FP	282,970	MS350-48FP	516,000
MS220-48FP	329,440			MS350-24X	321,515

¹ Requires carrier-supported email to SMS gateway ² OSPF and Warm Spare do not operate concurrently

MS220 FAMILY

Model	Physical Dimensions	Interface	Idle/Full Load Power (W)	Switching Capacity
220-8	WEIGHT: 2.37 lb. (1.08 kg) SIZE: 9.06" (w) × 8.66" (l) × 1.79" (h) (23 × 22 × 4.54 cm)	 8x 10/100/1000BASE-T Ethernet RJ45 2x SFP for 1GbE uplink Auto negotiation and crossover detection (auto-MDIX crossover) 	5/10	20 Gbps
220-8P	WEIGHT: 2.97 lb. (1.35 kg) SIZE: 9.06" (w) × 8.66" (l) × 1.79" (h) (23 × 22 × 4.44 cm)	 8x 10/100/1000BASE-T Ethernet RJ45 2x SFP for 1GbE uplink Auto negotiation and crossover detection (auto-MDIX crossover) 	13/159	20 Gbps
220-24	WEIGHT: 5.97 lb. (2.71 kg) SIZE: 19.08" (w) × 10.12" (l) × 1.75" (h) (48.46 × 25.7 × 4.4 cm)	 24 x 10/100/1000BASE-T Ethernet RJ45 (4 shared with SFP) 4x SFP for 1GbE uplink Auto negotiation and crossover detection (auto-MDIX crossover) 	9/18	48 Gbps
220-24P	WEIGHT: 8.6 lb. (3.9 kg) SIZE: 19.08" (w) × 10.12" (l) × 1.75" (h) (48.46 × 25.7 × 4.4 cm)	 24x 10/100/1000BASE-T Ethernet RJ45 (4 shared with SFP) 4x SFP for 1GbE uplink Auto negotiation and crossover detection (auto-MDIX crossover) 	30/447	48 Gbps
220-48	WEIGHT: 8.47 lb. (3.84 kg) SIZE: 19.08" (w) × 14.17" (l) × 1.75" (h) (48.46 × 36 × 4.44 cm)	 48x 10/100/1000BASE-T Ethernet RJ45 4x SFP for 1GbE uplink Auto negotiation and crossover detection (auto-MDIX crossover) 	28/51	104 Gbps
220-48LP	WEIGHT: 10.88 lb. (4.94 kg) SIZE: 19.08" (w) × 14.17" (l) × 1.75" (h) (48.46 × 36 × 4.44 cm)	 48x 10/100/1000BASE-T Ethernet RJ45 4x SFP for 1GbE uplink Auto negotiation and crossover detection (auto-MDIX crossover) 	45/505	104 Gbps
220-48FP	WEIGHT: 10.9 lb. (4.95 kg) SIZE: 19.08" (w) × 14.17" (l) × 1.75" (h) (48.46 × 36 × 4.44 cm)	 48x 10/100/1000BASE-T Ethernet RJ45 4x SFP for 1GbE uplink Auto negotiation and crossover detection (auto-MDIX crossover) 	49/903	104 Gbps

MS320 FAMILY

Model	Physical Dimensions	Interface	Idle/Full Load Power (W)	Switching Capacity
320-24	WEIGHT: 8.22 lb. (3.73 kg) SIZE: 19.08" (w) × 18.8 (l)* × 1.75" (h) (48.5 × 47.8 × 4.4 cm) with power supply fitted	 24x 10/100/1000BASE-T Ethernet RJ45 4x SFP+ for 10GbE uplink Auto negotiation and crossover detection (auto-MDIX crossover) 	24/39	128 Gbps
320-24P	WEIGHT: 8.93 lb. (4.05 kg) SIZE: 19.08" (w) x 18.8" (l) x 1.75" (h) (48.5 x 47.8 x 4.4 cm) with power supply fitted	 24x 10/100/1000BASE-T Ethernet RJ45 4x SFP+ for 10GbE uplink Auto negotiation and crossover detection (auto-MDIX crossover) 	32/454	128 Gbps
320-48	WEIGHT: 8.92 lb. (4.04 kg) SIZE: 19.08" (w) x 18.8" (l) x 1.75" (h) (48.5 x 47.8 x 4.4 cm) with power supply fitted	 48x 10/100/1000BASE-T Ethernet RJ45 4x SFP+ for 10GbE uplink Auto negotiation and crossover detection (auto-MDIX crossover) 	34/55	176 Gbps
320-48LP	WEIGHT: 9.7 lb. (4.4 kg) SIZE: 19.08" (w) x 18.8" (l) x 1.75" (h) (48.5 x 47.8 x 4.4 cm) with power supply fitted	 48x 10/100/1000BASE-T Ethernet RJ45 4x SFP+ for 10GbE uplink Auto negotiation and crossover detection (auto-MDIX crossover) 	46/480	176 Gbps
320-48FP	WEIGHT: 9.7 lb. (4.4 kg) SIZE: 19.08" (w) x 18.8" (l) x 1.75" (h) (48.5 x 47.8 x 4.4 cm) with power supply fitted	 48x 10/100/1000BASE-T Ethernet RJ45 4x SFP+ for 10GbE uplink Auto negotiation and crossover detection (auto-MDIX crossover) 	52/885	176 Gbps

MS350 FAMILY

Model	Physical Dimensions	Interface	Idle/Full Load Power (W)	Switching Capacity
350-24	WEIGHT: 12.37 lb. (5.61 kg) SIZE: 19.08" (w) × 18.8 (l)* × 1.75" (h) (48.5 × 47.8 × 4.4 cm) with power supply fitted	 24x 10/100/1000BASE-T Ethernet RJ45 4x SFP+ for 10GbE uplink 2x stacking connectors Auto negotiation and crossover detection (auto-MDIX crossover) 	56/66	128 Gbps
350-24P	WEIGHT: 13.14 lb. (5.96 kg) SIZE: 19.08" (w) × 18.8" (l) × 1.75" (h) (48.5 × 47.8 × 4.4 cm) with power supply fitted	 24x 10/100/1000BASE-T Ethernet RJ45 4x SFP+ for 10GbE uplink 2x stacking connectors Auto negotiation and crossover detection (auto-MDIX crossover) 	57/466	128 Gbps
350-48	WEIGHT: 12.85 lb. (5.83 kg) SIZE: 19.08" (w) x 18.8" (l) x 1.75" (h) (48.5 x 47.8 x 4.4 cm) with power supply fitted	 48x 10/100/1000BASE-T Ethernet RJ45 4x SFP+ for 10GbE uplink 2x stacking connectors Auto negotiation and crossover detection (auto-MDIX crossover) 	56/63	176 Gbps
350-48LP	WEIGHT: 13.82 lb. (6.27 kg) SIZE: 19.08" (w) x 18.8" (l) x 1.75" (h) (48.5 x 47.8 x 4.4 cm) with power supply fitted	 48x 10/100/1000BASE-T Ethernet RJ45 4x SFP+ for 10GbE uplink 2x stacking connectors Auto negotiation and crossover detection (auto-MDIX crossover) 	63/478	176 Gbps
350-48FP	WEIGHT: 14.26 lb. (6.47 kg) SIZE: 19.08" (w) × 18.8" (l) × 1.75" (h) (48.5 × 47.8 × 4.4 cm) with power supply fitted	 48x 10/100/1000BASE-T Ethernet RJ45 4x SFP+ for 10GbE uplink 2x stacking connectors Auto negotiation and crossover detection (auto-MDIX crossover) 	69/888	176 Gbps
350-24X	WEIGHT: 14.48 lb. (6.57 kg) SIZE: 19.08" (w) × 20.3" (l) × 1.75" (h) (48.5 × 51.6 × 4.4 cm) with power supply fitted	 24x 10/100/1000BASE-T Ethernet RJ45 including 8x Multigigabit capable ports 4x SFP+ for 10GbE uplink 2x stacking connectors Auto negotiation and crossover detection (auto-MDIX crossover) 	215/1655	432 Gbps